Gebr. Märklin & Cie. GmbH Stuttgarter Straße 55-57 73033 Göppingen Germany

Telephone: 650-569-1318 E-mail: digital@marklin.com

Märklin fulfills the requirements for a quality control management system adhering to the ISO 9001 Standard. This is checked and certified at regular intervals by the test agency TÜV Süd using monitoring tests. You thereby have the assurance that you are purchasing a tested Service:

We reserve the right to make changes and delivery is not guaranteed. Pricing, data, and measurements may vary. We are not liable for mistakes and printing errors. Some of the images are hand samples, retouched images, and renderings. The regular production models may vary in details from the models shown.

All rights reserved. Copying in whole or part prohibited.

© Copyright by Gebr. Märklin & Cie. GmbH

Printed in Germany. 370526 - 01 2022



www.maerklin.com





Autos und die Eisenbahn bewegen die Welt. Jetzt hast du die Chance, in diese wunderbare Themenwelt sportlich einzutauchen und spannende Rennen und Abenteuer nachzuspielen.

Preisfrage: Wie viele Autos findest du in diesem Katalog? Trage die richtige Zahl auf www.maerklin.de/startup-win2022 ein und gewinne tolle Preise





Teilnahme ab 01.01.2022, Teilnahmeschluss ist der 31.12.2022. Teilnahme nur online über das Formular möglich. Postialische Einsendungen und E-Mails werden nicht beachtet. Die Teilnahmebedingungen sind unter www.maerklin.de/startup-win2022 einsehbar.





Warning sound

Märklin Power Control Stick

Loading and unloading Track set up as easy as child's play Turn, raise, and lower

Age Information and Warnings.



WARNING! Not suitable for children under 3 years. Sharp edges and points required for operation. Danger of choking due to detachable small parts that may be swallowed. Please keep the packaging.



For adults only.

New item for 2022

Metal locomotive frame.

The explanation of the symbols for Märklin HO and LGB can be found on the Web at www.maerklin.de/www.lgb.de.







Scale of 1:100.



Length over the buffers.





THE FIRST STEP IS EASY:

With Märklin Start up, children get started in the varied world of model trains at ages six and above.


Here everything runs as you want it — are you keen for a heavy steam locomotive or a modern ICE? Would you like to load containers, go with a combine to the harvest, send famous film stars off by rail, or put out fires with the fire department? How would it be to build a train with great light and sound effects out of building blocks? You design the rail line yourself and decide what happens on it.

One successful adventure follows the next – because it has never been so easy to get started in the world of model trains!











"Batman" Starter Set

- Train in a unique and exciting Batman
- Rugged train ideally designed for children ages 6 and above
- Batman and The Joker figures included
- for active playing The jail container can be removed
- Ergonomic Power Control Stick for controlling up to 4 locomotives
- Freedom of movement around the layout
- thanks to the wireless infrared controller
- Easy-to-set-up C Track layout

184 x 76 cm 73" x 30"



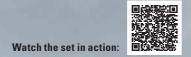
The 36656 diesel locomotive and the 44825, 44826, 44827, 44828, 44829, and 44830 freight cars are ideal as add-ons to the theme world of DC Super Heroes.

See Page 57 for explanations of the symbols.

All of the information about the Märklin Power Control Stick can be found on page 22.















36656 Super Heroes Diesel Locomotive

Class 285 diesel locomotive from the TRAXX type program.

Model: The model is a class 285 diesel locomotive in a great design with different super heroes. The locomotive is constructed of metal with many built-in details. It can be controlled in digital operation and includes light and sound functions. The triple headlights change over with the direction of travel and will work in conventional operation. Warm white LEDs are used for lighting. Two sound functions independent of the locomotive's speed are included. The locomotive has a digital decoder. One powered axle has traction tires for optimal pulling power. Length over the buffers 22 cm / 8-5/8".



- Highlights:

 Diesel locomotive in a unique design with different super heroes.
- Locomotive constructed of metal, can be controlled digitally, and includes light and sound
- Warm white LEDs for lighting.







Batman Freight Car

fast and easy coupling. Car length 12 cm / 4-3/4". A Batman toy figure made of metal is included. Size of the toy figure 4 cm

Model: This is a freight car in a great design for the super hero Batman. The car has a car insert in a Batman design Highlights:

Car in a unique design for the super hero Batman.
Glowing Bat signal. with a glowing Bat signal. The car has RELEX couplers for

Toy figure of Batman included.























44825 Superman Boxcar

Model: This is a freight car in a great design for the super hero Superman. A lighted car lantern and a pickup shoe for current pickup are included. The car has RELEX couplers for fast and easy coupling. Car length 12 cm / 4-3/4". A uperman toy figure made of metal is included. Size of the figure 4 cm / 1-9/16".



- Highlights:

 Car in a unique design for the super hero Superman.
- Lighted car lantern.
- Toy figure of Superman included.



44827 Agua Man Tank Car

Modell: This is a tank car in a great design for the super hero Aqua Man. The tank is in an ocean blue with a glitter effect, goes with the underwater ocean world of Aqua Man. The car has RELEX couplers for fast and easy coupling. Car length 12 cm / 4-3/4". An Aqua Man toy figure made of metal is included. Size of the toy figure 4 cm / 1-9/16".

- Car in a unique design for the super hero Aqua Man.
- Tank in an ocean blue with a glitter effect.
- Toy figure of Aqua Man included.























N 🔁 44828 Wonder Woman Refrigerator Car

Model: This is a freight car in a special design for the Super Heroine Wonder Woman. The car has Relex couplers for fast and easy coupling. Length over the buffers 12 cm / 4-3/4". A Wonder Woman play figure made of metal is included. Size of the play figure is 4 cm / 1-9/16".

- Car in a unique design for Wonder Woman
- Wonder Woman play figure included

The ideal addition to the 29828 Batman starter set and the other Super Heroes item numbers 36656, 44825, 44826, 44827, 44829, and 44830.



The Divine Amazon

Wonder Woman works with courage and pride for truth and justice on your model railroad. This boxcar in a glamorous design with a golden roof, golden platforms, and the spectacular printing: Look out, bad guys! Here comes Wonder Woman!









44829 The Flash Container Car

Model: This is a freight car in an unusual design for the Super Hero The Flash. The car has Relex couplers for fast and easy coupling. Length over the buffers 12 cm / 4-3/4". The Flash play figure made of metal is included. Size of the play figure is 4 cm / 1-9/16".

- Car in a unique design for the Super Hero The Flash
- Individual details of the design glow in the dark
- The Flash play figure included



The ideal addition to the 29828 Batman starter set and the other Super Heroes





The Speeding Flash

He is faster than all of the other Super Heroes, catches bullets from the air with his too, in which he can rest from the hunt for super-villains and store his super hero gear. The colorful design with the "Glow in the Dark" fluorescent color makes this car an







The Green Wizard

With his magic green ring and endless willpower, the Green Lantern creates and controls every object, which can only be imagined. The Green Lantern has this ability thanks to a green railroad lantern, which saved his life during an accident. For that reason, his boxcar also has a green marker light with the Green Lantern's logo on the lantern as



44830 Green Lantern Boxcar

Model: This is a freight car in a great design for the Super Hero Green Lantern. The car has a pickup shoe and a lighted car lantern. It also has Relex couplers for fast and easy coupling. Length over the buffers 12 cm / 4-3/4". A Green Lantern play figure made of metal is included. Size of the play figure is 4 cm / 1-9/16".

- Car in a unique design for the Super Hero Green Lantern
- Lighted car lantern
- Green Lantern play figure included

The ideal addition to the 29828 Batman starter set and the other Super Heroes item numbers 36656, 44825, 44826, 44827, 44828, and 44829.



















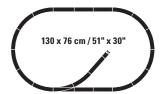






Auto Transport Train Starter Set

- · Locomotive in a racing paint scheme with lights. The Porsche models can drive on the ramp included with the set onto the two auto
- All in One Set locomotive, freight cars





Auto Transport Car

 The upper platform can be lowered at one end. You can thus transport 2 of your model autos on this car.

Watch the set in action:

All of the information about the Märklin Power Control Stick can be found on page 22.

"Jim Button and the Wild 13"





29199 "Jim Button and the Wild 13" Starter Set

Once again, Jim Button and Lukas the locomotive engineer with their locomotives Emma and Molly are going on a big trip. They have received the order from King Alfons, the Quarter before Twelfth, to bring the illusionary giant Mr. Tur Tur to Lummerland. The two locomotive engineers do not suspect that the rough-and-tumble pirates of the Wild 13 are on their trail ...

Model: The big play set all about the adventures of Jim Button, Lukas, and their two locomotives Emma and Molly. Equipped with light and sound, the four adventurers are going on a joint adventure trip into the unknown. With the Märklin Power Control Stick, everything works at the press of a button.

Get on board with Jim and Lukas and the exciting trip begins...



Contained in the set:

Emma steam locomotive with Jim Button, Lukas, and Molly as toy figures, a complete track setup of 112 x 76 cm / 45" x 30", a switched mode power pack, and the Märklin Power Control Stick.

Jim Button and the Wild 13 from the movie of the same

name based on the story by Michael Ende.



CU MS MS 2 CS1 CS2-3

Digital Functions Emma with a headlight
Running sounds
Dialog of Jim and Lukas



- Highlights:

 Locomotive ideal for playing
- Roof can be removed
- Light and sound included
- Jim Button, Lukas, and the small Molly as toy figures
 Märklin Power Control Stick included
- C Track layout for easy setup and takedown.

Watch the set in action:



Going backpacking with the little basket on the trip





© (2021): Rat Pack Filmproduktion GmbH / Warner Bros. Entertainment GmbH

www.jimknopf.de

"Jim Button and the Wild 13"



44821 Different Countries" Freight Car Set

The Wild 13 have stolen Molly. Jim, Lukas, and Emma immediately set off to find this small locomotive. Their dangerous trips takes them via Mandala, the great Gurumusch Magnet Cliffs, and the Mirror Desert up to Sturmauge Castle that is located in the legendary "Land that may not be". At the end, Jim finds the land of his forefathers called "Jamballa" ...

Model: Couple the three freight cars with the three movie scenes to Emma and experience the great story about Jim Button and Lukas the locomotive engineer. All three cars are imprinted with great themes from the movie.

- Highlights:

 All cars include a great theme from the movie.
- Relex couplers for fast and easy coupling.

Each car comes in a unique design



These three freight cars are an ideal add-on to the "Jim Button and the Wild 13" starter set and to the entire theme world of "Jim Button".



44822 "Treasure of the Wild 13" Pirate's Freight Car Set

The "Wild 13" are the most horrible pirates of all the seven seas. Their home is Highlights: the "Land that may not be". You can only get there through a dangerous storm. • Two dump cars loaded with the treasure of the Wild 13. Fortunately, the pirates understand sailing like no other. Jim follows them to

• A pirate's eye patch included. their cave and frees his friends with the help of a trick.

Model: The friends find the immense treasure of the Wild 13. There Jim can also solve the secret of his origin.

- Relex couplers for fast and easy coupling.



These two dump cars are an ideal add-on to the "Jim Button and the Wild 13" starter set and to the entire theme world of "Jim Button".





44819 "Marine Lights" Freight Car – Magnetic Power Is Great!

The small mermaid Sursulapitschi asks Jim, Lukas, and the two locomotives Highlights: Emma and Molly to turn the expired marine lights back on. The four adventurers do a detour to the large Magnet Cliff in the Barbarian Sea. There the • Relex couplers for fast and easy coupling. secret of the great sea king Gurumusch awaits them.

Model: Solve with Lukas and Jim the secret of the Gurumusch Magnet Cliff and make the sea light up again.







© (2021): Rat Pack Filmproduktion GmbH / Warner Bros. Entertainment GmbH

www.jimknopf.de





44815 "Lummer Land" Freight Car Set

Jim, Lukas, and Emma have left Lummer Land to look for Mr. Tur Tur in the Mirror Desert. Mrs. Waas, King Alfons, and Mr. Ärmel are very worried about their friends. They know after all what dangers lie in wait out there! Will Jim, Lukas, Emma, and Molly come back home again safe and sound?

Model: Couple the three gondolas with the movie characters King Alfons, Mrs. Waas, and Mr. Ärmel to Emma and take them along on your trip. All three cars have individual image imprinting and each has a cutout sheet.

- All of the cars include image imprinting to go with the movie.
- Each car includes a cutout sheet of the 3 movie characters.
- Relex couplers for fast and easy coupling.



Herra Armet word Kinig Alfons Ien Vierter vor Enriften

2 Mmmerlands

44817 "Dragon City" Freight Car Set

Model: Couple the three gondolas with the movie characters Nepomuk, Mrs. Mahlzahn, and the Wild 13 to Emma and take them along on your trip. All three cars have individual image imprinting and each has a cutout sheet. Nepomuk's car is filled with cooled down lava.

- All of the cars include image imprinting to go with the movie.
- Each car includes a cutout sheet of the 3 movie characters.
- Cooled down lava rock included that can be removed.
- Relex couplers for fast and easy coupling.





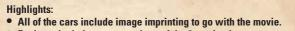
44816 "Mandala" Freight Car Set

The Mirror Desert is a dangerous place. Jim, Lukas, and Emma must not only brave sand and heat but also the Fata Morgana, who wants to lure them to their doom with her illusions. Fortunately, Mr. Tur Tur is still there, a friendly fellow who looks as big as a giant in the distance but gets smaller and smaller the closer you come to him.

Model: Couple the three gondolas to Emma and take Ping Pong, Princess Li Si, and Mr. Tur Tur along on your trip. All three cars have individual image imprinting and the cutout sheets provide even more play fun.







Each car includes a cutout sheet of the 3 movie characters.

Relex couplers for fast and easy coupling.



44818 "Lava Rock" Freight Car

It hisses and steams in the Land of the Thousand Volcanos. Dragons love nothing more than dirt and hot lava. On their way to the Dragon City, Jim, Lukas, and Emma encounter the small demi-dragon Nepomuk. He is very sad because no one is afraid of him and his volcano has gone dead.

Model: Ignite Nepomuk's volcano with Lukas' help! The gondola waits hot and steaming with glowing lava to be transported away. It's good that Emma is so powerful and can take it along right away.

- Highlights:

 Lava load glows.
- No turning on and off: Lava is always glowing.
- Relex couplers for fast and easy coupling.













märklin

"Container Train" Starter Set

- A switch engine with a blinking light and sound pulls the 3 container flat cars.
- · All of the containers can be removed, opened, and loaded.
- · All in one set: locomotive, cars, track are included.

190 x 76 cm / 75" x 30"



 The containers on this car can be removed. opened, and loaded.



Container Set

• 6 containers that can be opened and loaded. (loads not included)



Container Terminal

· Working gantry crane for loading containers.



"Container Loading" Car Set

- The crane can be turned and the boom can be raised and lowered. You can wind and unwind the cable.
- · The container can be removed, opened, and

All of the information about the Märklin Power Control Stick can be found on page 22.





märklin START UP



29133 "My Start with Märklin" Digital Starter Set

- The hopper on the car can be tipped in both directions.
- All in One Set: Locomotive, cars, track are included.
- · The small oval of track can be expanded to your heart's content with the C Track extension sets.

112 x 76 cm 45" x 30"



36712 ICE 2 High-Speed Train

- Sound: horn and station announcement.
- The most famous high-speed train with lights, horn, and station announcement. Is your layout big enough? This train is over 1 meter / 39 inches long!

All of the information about the Märklin Power Control Stick can be found on page 22.

36712



märklin START UP



- in the dark.



MARKLIN POWER CONTROL STICK


THE WHOLE WORLD OF RAILROADING IN YOUR HAND

Rugged remote control like a joystick, but without a cable: The Märklin Power Control Stick is best held in your hand. How fast it goes forwards or backwards is determined by you with the lever – exactly like the real life prototype.

On speed, direction of travel, lights, or sounds - you determine what happens. The Power Control Stick controls up to four trains. Everything thus stays manageable, even if more traffic is underway.

Speed **Functions** The IR controller can activate 5 digital functions on a locomotive. Changing direction Address switches **Emergency** stop

STEAM LOCOMOTIVES







Class 89.0 Tank Locomotive

- . The Märklin classic for many years!
- Small and powerful, all axles driven from



Tank Locomotive

 Especially powerful because all 4 axles are powered from the motor.

Class 74 Tank Locomotive

A locomotive with many prototypical elements and headlights.

Discover all additional information here!

www.maerklin.com



Märklin Power Control Stick Playing made easy:

- More reliable, a firm grip, and easy operation of functions.
- Free movement thanks to infrared technology.
- Controls up to 4 trains at the same time.
- Looks like the controls in real life.



In this Märklin how-to video we show you the operation of the Märklin Power Control Stick!

Battery pack





36700
DHG 700 Diesel Locomotive

• A typical switch engine with a yellow blinking light on the roof.



36501
DHG 500 Diesel Locomotive
The ideal locomotive for freight trains.



Class 216 Diesel Locomotive

• Modern locomotive mainly for passenger



Electric Locomotive

- Locomotive includes headlights.
- Pantograph can be raised and lowered.

Discover all additional information here!

www.maerklin.com





marklin

START UP



Baggage Car

- · Timeless baggage car for loading.
- Great for playing, beautiful behind every



Passenger Car

- Timeless passenger car, 2nd class.
- · Great for playing, beautiful behind every locomotive.



- Passenger Car
- · Timeless passenger car, 2nd class.
- · Great for playing, beautiful behind every locomotive.



- Baggage Car
- Timeless baggage car for loading.
- Great for playing, beautiful behind every locomotive.



Intercity Express Train Passenger Car,

Modern fast passenger train.



Intercity Express Train Passenger Car,

· Modern fast passenger train.

Intercity Bistro Car, 1st Class


Bistro car for a modern fast passenger train.



Intercity Express Train Cab Control Car,

· Cab control car for the modern fast passenger train, includes special light function.

40501



- 44404 AVIA Petroleum Oil Tank Car
- 2 4430 Gondola
- 3 4459 Stake Car
- 4431 Gondola with a load of coal
- 5 4423 Low Side Car
- 6 4473 Low Side Car
- 7 4413 Dump Car
- Type Taems 890 Car with a Hinged Roof

All of the freight cars on these two pages are equipped with Relex couplers for fast and easy coupling!







2 Boxcar

 Lighted marker light included, ideal for use as the last car in any train.

Fire Department Recovery Crane Car Set

Typical fire department sounds can be heard from the freight car.



The crane tender car to go with the 4671

5 Crane Car

- The crane can be turned, the boom can be raised and lowered, and you can wind and unwind the cable.
- The separately available yellow 4471 low side car serves as a crane tender car to transport the crane boom.

All of the freight cars on these two pages are equipped with Relex couplers for fast and easy coupling!

44752





44217 "Molkerei Müller" Refrigerator Car



44215 "Nimm 2" Refrigerator Car



Refrigerator Car

A Märklin classic for many years.

 By the way, this car can also be painted with your marker pens the way you want!



44218
"Ritter Sport" Refrigerator Car



44219 "PEZ" Refrigerator Car

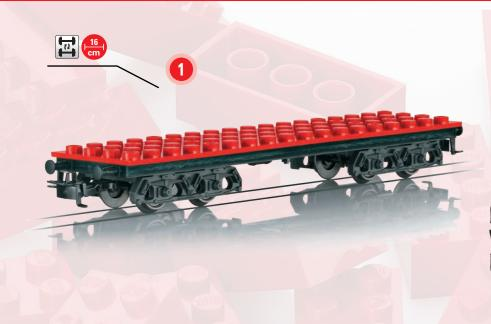
Discover all additional information here!


www.maerklin.com



All of the freight cars on these two pages are equipped with Relex couplers for fast and easy coupling!

BLOCK TRAIN





REBUILDING ALSO POSSIBLE WITH YOUR OWN BUILDING BLOCKS.



márklín

START UP



- 44734
 Building Block Car
 A car floor with building block pegs for building fun.
 - A great add-on for playing and for the car.
 - Rugged and practical the Märklin building block car can be coupled and uncoupled
 - Ideal for playing, building, and trying things



- 44738
 Building Block Disco Car

 A great car made from building blocks. You can add your own building blocks to it.
 - Record your own sound, play it back, and have the lights glow or blink in one of 6 different ways.
 - Charging is done quite easily using the USB charging cable included with the car.





MOBILE POWER
UNIT WITH 6
LIGHT FUNCTIONS



CTRACKS

C Track

Märklin C Track combine ruggedness, electrically reliable connections, and prototypical looks in an ideal way. The C Track system can be expanded as you like and with special adapter tracks, it can even be combined with old track systems. The plug-together connections allow you to set up and take down the track again in a jiffy.


These features make C Track the ideal track for you, for beginners, and for demanding advanced model railroaders. You will never need another track!

This makes C Track so unique:

- Prototypical looks with ballast, ties, and metal rails
- Electrical operating reliability thanks to the proven center conductor
- Extremely sturdy click connection for fast setup and takedown
- · Rugged material, which even allows the track to be laid on the floor
- A lot of room in the track for concealed installation of wires, mechanisms, etc.
- Can be expanded at any time with decoders, mechanisms, and other function tracks
- · Current can be fed at any section of track
- All Märklin H0 models will work on C Track
- The well thought out geometry needs only a few track sections for beautiful rail lines

There are special adapter tracks at your specialty dealer for combining C Track with the old M Track from Grandpa or the classic K Track.

The Track for Building and Playing





The Plug-In Connection with the "Click" Set Up with Simple Hand Movements Sturdy and Long-Lasting











01 The Märklin H0 System

Märklin's track systems can be combined with each other at any time thanks to adapter tracks. The functionally reliable center conductor operation and a common ground in both running rails has always been kept and it enables great rail lines without the effort of complicated circuits (such as for reverse loop and wye tracks).

02 Perfect Connections

The mechanical and electrical connection of two sections of C Track is invisible from outside. The rail line thereby works as if it were continuous, just like the real life prototype. Special rail joiners are not needed.

03 Invisible Strengths

Thanks to this sturdy click connection on the underside of the track, the geometry of the rail line can be maintained with precision, without having to screw down the track. This means it can be set up and taken down again at any time. Everywhere!

04 Multi-Purpose Space

The roadbed (underside of the track) offers a lot of space for installation of electric turnout mechanisms or decoders, for laying wire, and much more. All of this is totally invisible from outside.

See Page 57 for explanations of the symbols.

C TRACKS



Straight C Track

• 188.3 mm / 7-13/32". Content: 4 pieces.a



Straight C Track

• 171.7 mm / 6-3/4". Content: 4 pieces.



Straight Track Set

 Track set consisting of 4 no. 24094 straight tracks (each 94.2 mm / 3-11/16" long) and 2 no. 24077 straight tracks (each 77.5 mm / 3-1/16" long).



Straight C Track

• 360 mm / 14-3/16" Content: 2 pieces.



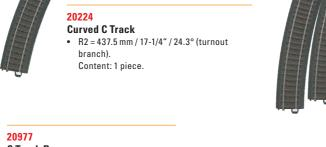
Curved C Track (R1)

 R1 = 360 mm / 14-3/16" / 30°. Content: 3 pieces.



Curved C Track (R3)

• R3 = 515 mm / 20-1/4" / 30°. Content: 3 pieces.



C Track Bumper

 82.5 mm / 3-4/16". Content: 1 piece.

complement the turnouts



20230

Curved C Track (R2)

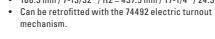
 R2 = 437.5 mm / 17-1/4" / 30°. Content: 3 pieces.





Left Turnout

- · 1 left turnout with a manual hand lever.
- 188.3 mm / 7-13/32" / R2 = 437.5 mm / 17-1/4" / 24.3°.





Right Turnout

- 1 right turnout with a manual hand lever.
- 188.3 mm / 7-13/32" / R2 = 437.5 mm / 17-1/4" / 24.3°.
- Can be retrofitted with the 74492 electric turnout mechanism.



Uncoupler Track 94.2 mm / 3-11/16".

- · Content: 1 piece.
- This is an uncoupler track for manual and electric uncoupling. The electric operation can be done only with the 72752 control box and the cable included with this track.



Left Curved Turnout

- · 1 left curved turnout with a manual hand lever.
- Inner curve: R1 = 360 mm / 14-3/16" / 30°. Outer curve: 30° with the parallel curve spacing of 77.5 mm / 3-1/16".
- Can be retrofitted with the 74492 electric turnout mechanism.



Right Curved Turnout

 1 right curved turnout with a manual hand lever. Inner curve: R1 = 360 mm / 14-3/16" / 30°. Outer curve:

30° with the parallel curve spacing of 77.5 mm / 3-1/16". Can be retrofitted with the 74492 electric turnout mechanism.



Extension Wire (3-conductor)

START UP

 For connections between the 74492 turnout mechanism and the 72752 control box.

märklin

Length 1.80 m / 71".



Turnout Control Box



Electric Turnout Mechanism

This is a kit for converting C Track turnouts. It has a double solenoid mechanism with end shut-off contacts. It can be operated from a 72752 turnout control box with a feedback function or from a turnout installation Decoder1. This electric mechanism can be installed and connected on turnouts very easily without special tools. The mechanism sits hidden in the roadbed; belowbaseboard mounting is not required. It is encapsulated against dirt and is protected against overloads with the end shut-off contacts. The mechanism can be controlled from the 72752 turnout control box. The hand lever can be left on the turnout for manual control.





TRACK EXTENSION SETS



C1 C Track Extension Set

 Contents: 2 no. 24172 straight track 1 no. 24224 curved track 1 no. 24611 left turnout 1 no. 24977 track bumper Instructions.

· For adding a storage siding to the C Track starter sets.





· Contents: 3 no. 24188 straight track

C Track C2 Extension Set

5 no. 24172 straight track

2 no. 24224 curved track

1 no. 24611 turnout

1 no. 24612 turnout and instructions.



• For expanding the small C Track starter set to include a passing siding.



C Track C3 Track Extension Set


· Contents: 7 no. 24188 straight track

7 no. 24172 straight track

2 no. 24130 curved track

1 no. 24671 curved turnout

1 no. 24672 curved turnout and instructions.



• For expanding the C Track starter sets to include a passing siding with curved turnouts.



C Track C4 Track Extension Set

· Contents: 4 no. 24188 straight track

4 no. 24172 straight track

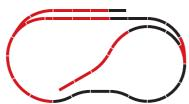
2 no. 24077 straight track

2 no. 24130 curved track

6 no. 24230 curved track

1 no. 24671 curved turnout

1 no. 24672 curved turnout and instructions.



C Track C5 Track Extension Set

Contents: 7 no. 24188 straight track

7 no. 24172 straight track

2 no. 24094 straight track


1 no. 24224 curved track

1 no. 24611 turnout

1 no. 24612 turnout

1 double slip switch

4 no. 24977 track ends with track bumpers and instructions.



• For expanding the C Track starter sets to include storage sidings and a yard lead.

ACCESSORIES

THANKS TO THE RAMP ONTO THE TRACK RIGHT AWAY.

















márklín

START UP

Extension Wire (4-conductor)

- · Cable connection for connections between turnout control boxes or signal control boxes.
- Length: 1.80 meters / 71".

Signal Control Box

 For switching up to 4 signals from the Start up assortment.



Color Light Block Signal

 Used as a home signal or as a block signal on a rail line. Height without base approximately 8 cm / 3-1/8".

Color Light Distant Signal

Distant signal for use before the 74391 home signal. Height without base approximately 6 cm / 2-3/8".

Color Light Track Block / Yard Signall Block signal / yard signal for use in the

switching and station area. Height without base approximately 1 cm / 3/8".

Product dimensions:

20.8 cm x 15.6 cm x 24.0 cm /8-3/16" x 6-1/8" x 9-7/16".







Product dimensions: 10.3 cm x 15.6 cm x 23.4 cm / 4-1/16" x 6-1/8" x 9-3/16".



Discover all additional information here!

www.maerklin.com



märklin START UP



"Residential and Commercial Buildings" 3D Building Puzzle



"Restaurant" 3D Building Puzzle



The buildings can be used individually or they can be put together to make a row of houses.

The 72751 control box is required to control





Want more model railroading?

märklin

Then come on in the Märklin Insider Club!

For everyone, who wants to explore the fascinating world of model trains together.





Your Advantages:

- The Märklin Magazin 6 times a year
- The Insider Club News 6 times a year
- Exclusive Club models
- Free annual Club car
- Annual Chronicle
- Free Märklin full-line catalog
- Timely information



- Discounts on seminars
- Free shipping within Germany in the Online Shop.
- Club trips**
- Small welcoming gift
- Birthday coupon

In addition, Club members receive discounts on the entry price for many fair events



The annual membership costs 79.95 Euros, 109.95 Swiss Francs, US \$ 109.00, (as of 2022), includes annual car, annual chronicle, annual subscription Märklin Magazin, catalog, Club News, etc.

Postfach 9 60 insider-club@maerklin.com

Märklin Insider-Club

Become a Club member and benefit. Gleich anmelden unter www.maerklin.de/clubs.



THE NEXT STEP

märklin

Climb aboard the world of the pros


Discover the assortment for advanced modellers on the next few pages. It has all of the details and functions, the hissing and steaming locomotives, or the electric locomotive with a pantograph going up as if by magic.



Digital models to get started







37689 Class 260 Diesel Locomotive

Prototype: German Federal Railroad (DB) class 260 diesel switch engine. Crimson basic paint scheme. Diesel-hydraulic drive with a jackshaft. Road number 260 319-9. The locomotive looks as it did starting in



36636 Class 187 Electric Locomotive

Prototype: German Railroad, Inc. (DB AG) class 187.0 electric locomotive without flex panels. Built by Bombardier as a regular production locomotive from the TRAXX 3 type program. Road number 187 131-8. The locomotive looks as it did in 2019.





37108 Class 110.1 Electric Locomotive

Prototype: German Federal Railroad (DB) class 110.1 electric locomotive. Includes five lamps (double lamps below). Double forced air vents with vertical fins and rounded engine room windows. Includes a continuous rain gutter. Cobalt blue / black basic paint scheme. Road number 110 263-1. The locomotive looks as it did around 1973.





36244 Class 24 Steam Locomotive with a Tender

Prototype: German Federal Railroad (DB) class 24 steam passenger locomotive with a tender. Standard design locomotive with Wagner smoke deflectors. Locomotive road number 24 044. The locomotive looks as it did around 1957.





29074 "Era III Freight Train" Digital Starter Set
Prototype: German Federal Railroad (DB) class 74 tank locomotive, type 0m 12 gondola, type Gr 20 boxcar, and type Rlmms 56 stake car.





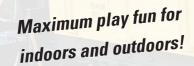


LGB - The Garden Railway



70503 Construction Site Train Starter Set.s

This starter set contains a construction site train consisting of a tank locomotive, a low side car, and a dump car. The locomotive has a powerful motor and a lighted headlight. The stickers included with this set can be used to decorate the locomotive and both cars. The set also has a complete circle of track, a power supply for 230 volts, and a locomotive controller. Train length 68 cm / 26-3/4".









It works a lot! A sturdy low side car.



LGB track sections are easy to lay, whether in a circle, with turnouts, or at the end of the track with a track bumper. The accessory program has a lot to offer.

Set it up together and play, regardless of the weather.



Locomotive with a headlight





The crane boom and hook can

be raised and lowered





49501 Construction Site Extension Set

This extension set for the construction site train contains another dump car, a power shovel with a manually movable shovel, a toy figure, and a number of accessories typical for a construction site such as barriers or signs. The stickers included with this set can be used to decorate the dump car. Length of the dump car 17 cm / 6-11/16".



40043 Crane Car

This is a model of a crane car as used mostly for construction work for railroad installations and for track. The crane boom and hook can be raised and lowered by means of hand cranks. The crane body can be rotated. Length over the buffers 25 cm /9-7/8".



LGB - The Garden Railway



The perfect way to get started in the playful world of LGB Compatible with all available peg-and-hole building blocks





Set includes 30 blocks



90463 Building Block Train Starter Set

This starter set includes a steam locomotive, two flat cars with a building block plate and 30 building blocks. The set also includes a complete circle of track consisting of 12 curved sections of track, a locomotive controller, a power supply for 230 volts, and feeder wires. Train length 77 cm / 30-5/16".





Simple and at the same time sturdy.
The base plate as an ideal starting point for playing and building.





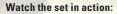
94063 Building Block Car

This is a model of a two-axle flat car. The car floor has pegs so that different superstructures can be built with the blocks of well-known manufacturers available in most toy stores. Length over the buffers 26 cm / 10-1/4".











START UP



70403 Freight Train Starter Set

The starter set for all sorts of fun: The set includes a freight train with a "Stainz" steam locomotive, a ballast car, and a loaded low-side car. The steam locomotive is equipped with a powerful motor, electronic steam sound, and a smoke generator. The set also includes a full circle of track (1,290 mm / 51" diameter), as well as a power supply for 230 volts, and a controller. The load for the low side car is a sample and may vary. Train length 85 cm / 33-7/16".











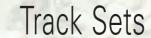
1 x



2 See Page 57 for explanations of the symbols. 94063 90463 90463

LGB Christmas Starter Sets





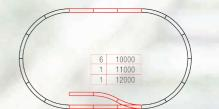




19901 Siding Track Set

You can enlarge your LGB starter set circle into an oval with a siding for switching operations and train storage. The sturdy storage box

- 1 12000 manual right-hand switch 6 10000 straight track sections 1 11000 curved track section
- 1 track bumper.

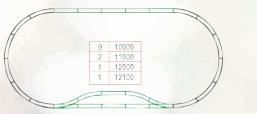


19902 Station Track Set

You can enlarge your LGB starter set circle into an oval with a passing track. Two trains can pass, one train can park, cars can be 9 - 10000 straight track sections 2 - 11000 curved track sections. switched or a locomotive can be moved from one end of the train to the other. The sturdy storage box includes:

- 1 12000 manual right-hand switch 1 12100 manual left-hand switch





Here is a Christmas video about the starter set.

Index to the Item Numbers

4038	26	36218	25
4039	26	36321	23
4107	26	36501	24
4108	26	36509	25
4410	30	36656	4
4411	30	36700	24
4413	29	36712	19
4415	32	36740	23
4423	29	36872	21
4430	26	40500	26
4431	26	40501	26
4459	26	40502	27
4471	31	40503	27
4473	29	44215	32
4671	31	44217	32
7224	41	44218	33
20099	38	44219	33
20130	38	44232	20
20172	38	44404	28
20188	38	44452	17
20224	38	44600	29
20230	38	44700	17
20299	38	44734	34
20330	38	44738	34
20360	38	44752	31
20611	39	44815	14
20612	39	44816	14
20671	39	44817	15
20672	39	44818	15
20977	38	44819	13
20997	39	44821	12
24900	40	44822	13
24902	40	44825	4
24903	40	44826	5
24904	40	44827	5
24905	40	44828	6
29133	18	44829	6
29199	10	44830	7
29828	2	44952	9
29453	16	48620	21
29952	8	71053	39
30000	23	71054	42
	<u>-</u> _		

72452	17
72453	17
72751	42
72752	39
72781	43
72784	43
74371	42
74380	42
74391	42
74492	39
74924	41
29074	49
36244	49
36636	49
37108	48
37689	48
L70503	50
L49501	51
L40043	51
L90463	52
L94063	52
L70403	53
L70308	54
L19901	55
L19902	55

Service and Repair

Märklin Direct Service

The authorized Märklin dealer is your contact for repairs and conversions from analog to digital. We can do conversions in our repair department in Göppingen for dealers without their own service department as well as for consumers. After the model has been examined, you will receive a cost quotation including details of the work to be done and the cost for reliable shipping. If you would personally like to drop off and pick up models in Göppingen, please see our Service Point at the Märklineum.

"Frequently Asked Questions" - FAQs

You will find additional practical tips and a lot of information on our website in the service area at: http://www.maerklin.de/de/service/kundenservice/ haeufig-gestellte-fragen

Gebr. Märklin & Cie. GmbH

Reparaturservice Stuttgarter Straße 55-57 D-73033 Göppingen

 Telephone
 +49 (0) 71 61 / 608 - 222

 Fax
 +49 (0) 71 61 / 608 - 225

 E-mail
 service@maerklin.de

 Manufacturer's Warranty

Prices are current as of the print date for this catalog – we reserve the right to change prices between years – prices are in effect until the release of the next price list / next catalog.



These items are not suitable for children under the age of 3.