Gebr. Märklin & Cie. GmbH Stuttgarter Straße 55-57 73033 Göppingen Germany

Service:

Telephone: 650-569-1318

E-mail: digital@marklin.com

We reserve the right to make changes and delivery is not guaranteed. Pricing, data, and measurements may vary. We are not liable for mistakes and printing errors. Some of the images are hand samples, retouched images, and renderings. The regular production models may vary in details from the models shown.

All rights reserved. Copying in whole or part prohibited.

© Copyright by Gebr. Märklin & Cie. GmbH

Printed in Germany. 358286 - 01 2021



www.maerklin.de





Die beiden Kinofilme von Jim Knopf und Lukas dem Lokomotivführer haben schon Millionen Zuschauer begeistert. Jetzt hast du die Chance, in die einmalige Welt der beiden Freunde einzutauchen und ihre spannenden Abenteuer nachzuspielen. Preisfrage: Wieviele Sternchen findest du in diesem Katalog? Trage die richtige Zahl - auf www.maerklin.de/startup-win2021 ein und gewinne tolle Preise!



Teilnahme ab 01.01.2021, Teilnahmeschluss ist der 31.12.2021. Teilnahme nur online über das Formular möglich. Postialische Einsendungen und E-Mails werden nicht beachtet. Die Teilnahmebedingungen sind unter www.maerklin.de/startup-win2021 einsehbar.









THE FIRST STEP IS EASY:

marklin START UP

With Märklin Start up, children get started in the exciting world of model trains at ages six and above.

Here everything runs as you want it — are you keen for a heavy steam locomotive or a modern ICE? Would you like to load containers, go with a combine to the harvest, send famous film stars off by rail, or put out fires with the fire department? How would it be to build a train with great light and sound effects out of building blocks? You design the rail line yourself and decide what happens on it.

One successful adventure follows the next – because it has never been so easy to get started in the world of model trains!













36656 Super Heroes Diesel Locomotive

Class 285 diesel locomotive from the TRAXX type program.

Model: The model is a class 285 diesel locomotive in a great design with different super heroes. The locomotive is constructed of metal with many built-in details. It can be controlled in digital operation and includes light and sound functions. The triple headlights change over with the direction of travel and will work in conventional operation. Warm white LEDs are used for lighting. Two sound functions independent of the locomotive's speed are included to go with the super hero characters. The locomotive has a digital decoder. One powered axle has traction tires for optimal pulling power. Length over the buffers 22 cm / 8-5/8".



- Highlights:

 Diesel locomotive in a unique design with different super heroes.
- Locomotive constructed of metal, can be controlled digitally, and includes light and sound
- Warm white LEDs for lighting.







Batman Freight Car

Model: This is a freight car in a great design for the super

hero Batman. The car has a car insert in a Batman design



- Car in a unique design for the super hero Batman.
 Glowing Bat signal.
- Toy figure of Batman included.












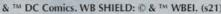














44825 Superman Boxcar

Model: This is a freight car in a great design for the super hero Superman. A lighted car lantern and a pickup shoe for current pickup are included. The car has RELEX couplers for fast and easy coupling. Car length 12 cm / 4-3/4". A uperman toy figure made of metal is included. Size of the figure 4 cm / 1-9/16".

- Highlights:

 Car in a unique design for the super hero Superman.
- Lighted car lantern.
- Toy figure of Superman included.











44827 Aqua Man Tank Car

Modell: This is a tank car in a great design for the super hero Aqua Man. The tank is in an ocean blue with a glitter effect, goes with the underwater ocean world of Aqua Man. The car has RELEX couplers for fast and easy coupling. Car length 12 cm / 4-3/4". An Aqua Man toy figure made of metal is included. Size of the toy figure 4 cm / 1-9/16". DC wheelset E700580 available separately.

- Car in a unique design for the super hero Aqua Man.
- Tank in an ocean blue with a glitter effect.
- Toy figure of Aqua Man included.



















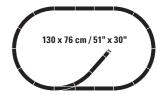


márklín START UP



Auto Transport Train Starter Set

- · Locomotive in a racing paint scheme with lights.
- The Porsche models can drive on the ramp included with the set onto the two auto
- All in One Set locomotive, freight cars





Auto Transport Car

- The upper platform can be lowered at one end. You can thus transport 2 of your model autos on this car.
- The ideal add-on for the 29952 "Auto Transport Train" starter set!

All of the information about the Märklin Power Control Stick can be found on pages 26 and 27.

"Jim Button and the Wild 13"



29199 "Jim Button and the Wild 13" Starter Set

Once again, Jim Button and Lukas the locomotive engineer with their locomotives Emma and Molly are going on a big trip. They have received the order from King Alfons, the Quarter before Twelfth, to bring the illusionary giant Mr. Tur Tur to Lummerland. The two locomotive engineers do not suspect that the rough-and-tumble pirates of the Wild 13 are on their trail ...

Model: The big play set all about the adventures of Jim Button, Lukas, and their two locomotives Emma and Molly. Equipped with light and sound, the four adventurers are going on a joint adventure trip into the unknown. With the Märklin Power Control Stick, everything works at the press of a button.

Get on board with Jim and Lukas and the exciting trip begins...




Contained in the set:

name based on the story by Michael Ende.

Emma steam locomotive with Jim Button, Lukas, and Molly as toy figures, a complete track setup of 112 x 76 cm / 45" x 30", a switched mode power pack, and the Märklin Power Control Stick.

| Digital Functions | CU MS MS 2 CS1 CS2-3 |
|-------------------------|----------------------------------|
| Emma with a headlight | |
| Running sounds | |
| Dialog of Jim and Lukas | |





- Highlights:

 Locomotive ideal for playing
- Roof can be removed
- Light and sound included
- Jim Button, Lukas, and the small Molly as toy figures
 Märklin Power Control Stick included
- C Track layout for easy setup and takedown.

Going backpacking with the little basket on the trip





© (2021): Rat Pack Filmproduktion GmbH / Warner Bros. Entertainment GmbH

www.jimknopf.de

"Jim Button and the Wild 13"

märklin

44821 Different Countries" Freight Car Set

The Wild 13 have stolen Molly. Jim, Lukas, and Emma immediately set off to find this small locomotive. Their dangerous trips takes them via Mandala, the great Gurumusch Magnet Cliffs, and the Mirror Desert up to Sturmauge Castle that is located in the legendary "Land that may not be". At the end, Jim finds the land of his forefathers called "Jamballa" ...

Model: Couple the three freight cars with the three movie scenes to Emma and experience the great story about Jim Button and Lukas the locomotive engineer. All three cars are imprinted with great themes from the movie.

- All cars include a great theme from the movie.
- Relex couplers for fast and easy coupling.

Each car comes in a unique design



These three freight cars are an ideal add-on to the "Jim Button and the Wild 13" starter set and to the entire theme world of "Jim Button".

44822 "Treasure of the Wild 13" Pirate's Freight Car Set

The "Wild 13" are the most horrible pirates of all the seven seas. Their home is Highlights: the "Land that may not be". You can only get there through a dangerous storm. • Two dump cars loaded with the treasure of the Wild 13. Fortunately, the pirates understand sailing like no other. Jim follows them to

• A pirate's eye patch included. their cave and frees his friends with the help of a trick.

Model: The friends find the immense treasure of the Wild 13. There Jim can also solve the secret of his origin.

- Relex couplers for fast and easy coupling.



These two dump cars are an ideal add-on to the "Jim Button and the Wild 13" starter set and to the entire theme world of "Jim Button".





44819 "Marine Lights" Freight Car – Magnetic Power Is Great!

The small mermaid Sursulapitschi asks Jim, Lukas, and the two locomotives Highlights: Emma and Molly to turn the expired marine lights back on. The four adven
• Glowing sea waves as a load. turers do a detour to the large Magnet Cliff in the Barbarian Sea. There the • Relex couplers for fast and easy coupling. secret of the great sea king Gurumusch awaits them.

Model: Solve with Lukas and Jim the secret of the Gurumusch Magnet Cliff and make the sea light up again.







© (2021): Rat Pack Filmproduktion GmbH / Warner Bros. Entertainment GmbH

www.jimknopf.de

märklin

44815 "Lummer Land" Freight Car Set

Jim, Lukas, and Emma have left Lummer Land to look for Mr. Tur Tur in the Mirror Desert. Mrs. Waas, King Alfons, and Mr. Ärmel are very worried about their friends. They know after all what dangers lie in wait out there! Will Jim, Lukas, Emma, and Molly come back home again safe and sound?

Model: Couple the three gondolas with the movie characters King Alfons, Mrs. Waas, and Mr. Ärmel to Emma and take them along on your trip. All three cars have individual image imprinting and each has a cutout sheet.

- All of the cars include image imprinting to go with the movie.
- Each car includes a cutout sheet of the 3 movie characters.
- Relex couplers for fast and easy coupling.



2 sommertana

Mrs. Mahlzahn, and the Wild 13 to Emma and take them along on your trip. All three cars have individual image imprinting and each has a cutout sheet. Nepomuk's car is filled with cooled down lava.

- All of the cars include image imprinting to go with the movie. Each car includes a cutout sheet of the 3 movie characters.
- Cooled down lava rock included that can be removed.
- · Relex couplers for fast and easy coupling.





44818 "Lava Rock" Freight Car

Model: Ignite Nepomuk's volcano with Lukas' help! The gondola waits hot and steaming with glowing lava to be transported away. It's good that Emma is so powerful and can take it along right away.

- Highlights:

 Lava load glows.
- No turning on and off: Lava is always glowing.
- Relex couplers for fast and easy coupling.



The Mirror Desert is a dangerous place. Jim, Lukas, and Emma must not only brave sand and heat but also the Fata Morgana, who wants to lure them to their doom with her illusions. Fortunately, Mr. Tur Tur is still there, a friendly fellow who looks as big as a giant in the distance but gets smaller and smaller the closer you come to him.

44816 "Mandala" Freight Car Set

Model: Couple the three gondolas to Emma and take Ping Pong, Princess Li Si, and Mr. Tur Tur along on your trip. All three cars have individual image imprinting and the cutout sheets provide even more play fun.

- All of the cars include image imprinting to go with the movie.
- Each car includes a cutout sheet of the 3 movie characters.
- Relex couplers for fast and easy coupling.

72786 3D Puzzle "Lummerland"

This puzzle consists of 87 pieces and has the following dimensions when completely built: Approximately 65 cm long / 25-5/8" x 27cm / 10-5/8" wide x 21 cm / 8-1/4" high. This puzzle is not in 1:87 scale and is therefore not suitable to lay C Track on it.

- Ideal in combination with the "Jim Button" play mat.
- Lummer Land, the small island with two mountains, thrills children and provides a great play adventure with the theme world "Jim Button and Lukas the Locomotive Engineer".

72217 "Jim Button" Play Mat

Model: Play mat with all of the stations of the movie as a clear illustrated path from Start to the return to Lummer Land. Play mat size 130 x 150 cm / 52" x 59".

- Colorful play mat with many ideas for playing.
- Goes with the 29179 and 29199 starter sets.







© (2021): Rat Pack Filmproduktion GmbH / Warner Bros. Entertainment GmbH www.jimknopf.de








































WORLD OF FARMING

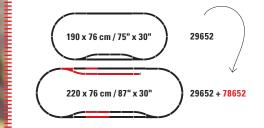


märklin START UP



29652 "Farming Train" Starter Set

- A great play experience on the track and
- All in One Set: Locomotive, cars, track
- are included.
- Control with the Märklin Power Control





78652
"Farming Train" Theme Extension Set
The ideal add-on for the 29652 starter set, adds another low side car, a Claas combine, and a Claas tractor.



BLOCK TRAIN

Bring your own building blocks to the track! Build what you want on the flat car with your building blocks and then couple it to a locomotive. What happens next?

REBUILDING ALSO POSSIBLE WITH YOUR OWN BUILDING BLOCKS.









• The base plate as an ideal starting point for playing and building with your own building



Building Block Car Set

 Included are kits for 3 different car bodies. All of them can be combined with your own building blocks.



Bausteinwagen Postwagen

 Something rather special: This car has lighted building blocks! They glow in 4 different ways. You can combine it with your own building blocks and charge it quite easily with the USB cable included with the car.

MOBILE POWER UNIT INCLUDES 4

LIGHT FUNCTIONS


power FEATURES

OEI

29730

All of the information about the Märklin Power Control Stick can be found on pages 26 and 27.







märklin START UP



"Fire Department" Starter Set

- · Locomotive includes lights and a panto-
- graph that can be raised and lowered. • Container and fire department vehicle can be removed for playing.
- All in One Set locomotive, freight cars, track are included.
- Can be expanded ideally with the 78752 "Fire Department" theme extension set and the 44752 recovery crane car set.



Fire Department Recovery Crane Car Set

- Typical fire department sounds can be heard from the freight car.
- The crane can be turned, the boom can be raised and lowered, and you can wind and unwind the cable. The best add-on for the starter set!



"Fire Station" Theme Extension Set

- · Low side car and track included to expand the 29722 "Fire Department" starter set.
- · A fire station as a kit and emergency vehicles to go with it increase your play options.

220 x 76 cm / 87" x 30"

29722 + 78752

More than 5 m of tracks

Stick can be found on pages 26 and 27.

All of the information about the Märklin Power Control

29722



márklín START UP



"Container Train" Starter Set

- A switch engine with a blinking light and sound pulls the 3 container flat cars.
- · All of the containers can be removed, opened, and loaded.
- · All in one set: locomotive, cars, track are included.

190 x 76 cm / 75" x 30"



 The containers on this car can be removed. opened, and loaded.



Container Set

• 6 containers that can be opened and loaded. (loads not included)



· Working gantry crane for loading containers.



"Container Loading" Car Set

- The crane can be turned and the boom can be raised and lowered. You can wind and unwind the cable.
- The container can be removed, opened, and

All of the information about the Märklin Power Control Stick can be found on pages 26 and 27.





märklin START UP



29133 "My Start with Märklin" Digital Starter Set

- The hopper on the car can be tipped in both directions.
- All in One Set: Locomotive, cars, track are included.
- The small oval of track can be expanded to your heart's content with the C Track extension sets.

112 x 76 cm 45" x 30"



- 36712
 ICE 2 High-Speed Train
 Sound: horn and station announcement.
- The most famous high-speed train with lights, horn, and station announcement. Is your layout big enough? This train is over 1 meter / 39 inches long!

All of the information about the Märklin Power Control Stick can be found on pages 26 and 27.



märklin START UP



- in the dark.
- Frighten your friends.



MARKLIN POWER CONTROL STICK

märklin START UP

THE WHOLE WORLD OF RAILROADING IN YOUR HAND

Rugged remote control like a joystick, but without a cable: The Märklin Power Control Stick is best held in your hand. How fast it goes forwards or backwards is determined by you with the lever - exactly like the real life prototype.

On speed, direction of travel, lights, or sounds – you determine what happens. The Power Control Stick controls up to four trains. Everything thus stays manageable, even if more traffic is underway.

Functions

The IR controller can activate 5 digital

Battery pack

functions on a locomotive.

Playing made easy:

• More reliable, a firm grip, and easy operation of functions.

Märklin Power Control Stick

- Free movement thanks to infrared technology.
- Controls up to 4 trains at the same time.
- Looks like the controls in real life.

In this Märklin how-to video we show you the operation of the

Address

switches

Speed

Changing direction

Emergency

stop



Märklin Power Control Stick!

STEAM LOCOMOTIVES

In the Wild West, they were on tour in the past as much as in the Erzgebirge Region:

Steam locomotives even today still have something magic about them. It's no wonder that even apprentice wizards go to school with them. Real steam locomotives feed eagerly on coal to bring their boiler up to pressure. The inside of the Märklin locomotives however hides the latest electronics.









START UP



- 30000
 Class 89.0 Tank Locomotive
 The Märklin classic for many years!
- Small and powerful, all axles driven from



Tank Locomotive

A locomotive with prototypical acceleration



Tank Locomotive

 Especially powerful because all 4 axles are powered from the motor.

Class T 12 Tank Locomotive

 A steam locomotive with many prototypical elements and an extraordinary paint scheme.

Class 74 Tank Locomotive

 A locomotive with many prototypical elements and headlights.

Discover all additional information here!

www.maerklin.com





NEM CM

NEM (13)



márklín START UP



36700
DHG 700 Diesel Locomotive

• A typical switch engine with a yellow blinking light on the roof.



36501 DHG 500 Diesel Locomotive The ideal locomotive for freight trains.



Class 216 Diesel Locomotive

• Modern locomotive mainly for passenger



Electric Locomotive

- Locomotive includes headlights.
- Pantograph can be raised and lowered.

Discover all additional information here!

www.maerklin.com





märklin

START UP

Baggage Car

- · Timeless baggage car for loading.
- Great for playing, beautiful behind every



- Passenger Car
 - Timeless passenger car, 2nd class.
 - · Great for playing, beautiful behind every locomotive.



Passenger Car

- · Timeless passenger car, 2nd class.
- · Great for playing, beautiful behind every locomotive.



- Baggage Car
- Timeless baggage car for loading.
- Great for playing, beautiful behind every locomotive.



Intercity Express Train Passenger Car,

· Modern fast passenger train.



Intercity Express Train Passenger Car,

· Modern fast passenger train.



Intercity Bistro Car, 1st Class

Bistro car for a modern fast passenger train.



Intercity Express Train Cab Control Car,

· Cab control car for the modern fast passenger train, includes special light function.





40501



márklín START UP

- 44404 Petroleum Oil Tank Car
- 2 4430 Gondola
- 3 4459 Stake Car
- 4431 Gondola
- 5 4423 Low Side Car
- 6 4473 Low Side Car
- 7 4413 Dump Car
- 8 4440 Petroleum Oil Tank Car

All of the freight cars on these two pages are equipped with Relex couplers for fast and easy coupling!



márklín START UP



- 4415
 Refrigerator Car

 A Märklin classic for many years.

 the way, this car can also be By the way, this car can also be painted with your marker pens the way you want!







• Lighted marker light included, ideal for use as the last car in any train.



44600
Type Taems 890 Car with a Hinged Roof



5 Low Side Car

 The crane tender car to go with the 4671 crane car.



Crane Car

- The crane can be turned, the boom can be raised and lowered, and you can wind and unwind the cable.
- The separately available yellow 4471 low side car serves as a crane tender car to transport the crane boom.

All of the freight cars on these two pages are equipped with Relex couplers for fast and easy coupling!

36700















- 44231
 Happy Birthday Car
 Thanks to the numbers included with this car, this car is suitable for all birthdays and anniversaries to 99. As often as you want.
- Additional dune buggy as a load.

Discover all additional information here!

www.maerklin.com



All of the freight cars on these two pages are equipped with Relex couplers for fast and easy coupling!

CTRACKS

C Track

Märklin C Track combine ruggedness, electrically reliable connections, and prototypical looks in an ideal way. The C Track system can be expanded as you like and with special adapter tracks, it can even be combined with old track systems. The plug-together connections allow you to set up and take down the track again in a jiffy.


These features make C Track the ideal track for you, for beginners, and for demanding advanced model railroaders. You will never need another track!

This makes C Track so unique:

- Prototypical looks with ballast, ties, and metal rails
- Electrical operating reliability thanks to the proven center conductor
- Extremely sturdy click connection for fast setup and takedown
- · Rugged material, which even allows the track to be laid on the floor
- A lot of room in the track for concealed installation of wires, mechanisms, etc.
- Can be expanded at any time with decoders, mechanisms, and other function tracks
- · Current can be fed at any section of track
- All Märklin H0 models will work on C Track
- The well thought out geometry needs only a few track sections for beautiful rail lines

There are special adapter tracks at your specialty dealer for combining C Track with the old M Track from Grandpa or the classic K Track.

The Track for Building and Playing





The Plug-In Connection with the "Click" Set Up with Simple Hand Movements Sturdy and Long-Lasting











01 The Märklin H0 System

Märklin's track systems can be combined with each other at any time thanks to adapter tracks. The functionally reliable center conductor operation and a common ground in both running rails has always been kept and it enables great rail lines without the effort of complicated circuits (such as for reverse loop and wye tracks).

02 Perfect Connections

The mechanical and electrical connection of two sections of C Track is invisible from outside. The rail line thereby works as if it were continuous, just like the real life prototype. Special rail joiners are not needed.

03 Invisible Strengths

Thanks to this sturdy click connection on the underside of the track, the geometry of the rail line can be maintained with precision, without having to screw down the track. This means it can be set up and taken down again at any time. Everywhere!

04 Multi-Purpose Space

The roadbed (underside of the track) offers a lot of space for installation of electric turnout mechanisms or decoders, for laying wire, and much more. All of this is totally invisible from outside.

TRACK EXTENSION SETS



C1 C Track Extension Set

• Contents: 2 no. 24172 straight track 1 no. 24224 curved track 1 no. 24611 left turnout 1 no. 24977 track bumper Instructions.

• For adding a storage siding to the C Track starter sets.





C Track C2 Extension Set

• Contents: 3 no. 24188 straight track

5 no. 24172 straight track

2 no. 24224 curved track 1 no. 24611 turnout

1 no. 24612 turnout and instructions.



• For expanding the small C Track starter set to include a passing siding.



C Track C3 Track Extension Set


• Contents: 7 no. 24188 straight track

7 no. 24172 straight track

2 no. 24130 curved track

1 no. 24671 curved turnout

1 no. 24672 curved turnout and instructions.



• For expanding the C Track starter sets to include a passing siding with curved turnouts.



C Track C4 Track Extension Set

Contents: 4 no. 24188 straight track

4 no. 24172 straight track


2 no. 24077 straight track

2 no. 24130 curved track

6 no. 24230 curved track

1 no. 24671 curved turnout

1 no. 24672 curved turnout and instructions.



C Track C5 Track Extension Set

Contents: 7 no. 24188 straight track

7 no. 24172 straight track

2 no. 24094 straight track


1 no. 24224 curved track

1 no. 24611 turnout

1 no. 24612 turnout

1 no. 24620 double slip switch

4 no. 24977 track ends with track bumpers and instructions.



 For expanding the C Track starter sets to include storage sidings and a yard lead.





C TRACKS



Straight C Track

• 188.3 mm / 7-13/32". Content: 4 pieces.a



Straight C Track

• 171.7 mm / 6-3/4". Content: 4 pieces.




C Track Bumper

• 82.5 mm / 3-4/16". Content: 1 piece.



Straight Track Set

 Track set consisting of 4 no. 24094 straight tracks (each 94.2 mm / 3-11/16" long) and 2 no. 24077 straight tracks (each 77.5 mm / 3-1/16" long).



Curved C Track

Content: 1 piece.

branch).

Straight C Track • 360 mm / 14-3/16" Content: 2 pieces.



Curved C Track (R1)

 R1 = 360 mm / 14-3/16" / 30°. Content: 3 pieces.



Curved C Track (R3)

• R3 = 515 mm / 20-1/4" / 30°. Content: 3 pieces.





20230

Curved C Track (R2)

 R2 = 437.5 mm / 17-1/4" / 30°. Content: 3 pieces.



Left Turnout

- · 1 left turnout with a manual hand lever.
- 188.3 mm / 7-13/32" / R2 = 437.5 mm / 17-1/4" / 24.3°.
- Can be retrofitted with the 74492 electric turnout mechanism.



Right Turnout

- 1 right turnout with a manual hand lever.
- 188.3 mm / 7-13/32" / R2 = 437.5 mm / 17-1/4" / 24.3°.
- Can be retrofitted with the 74492 electric turnout mechanism.



Uncoupler Track

- 94.2 mm / 3-11/16".
- · Content: 1 piece.
- This is an uncoupler track for manual and electric uncoupling. The electric operation can be done only with the 72752 control box and the cable included with this track.



Left Curved Turnout

- · 1 left curved turnout with a manual hand lever.
- Inner curve: R1 = 360 mm / 14-3/16" / 30°. Outer curve: 30° with the parallel curve spacing of 77.5 mm / 3-1/16".
- Can be retrofitted with the 74492 electric turnout mechanism.



Right Curved Turnout

- 1 right curved turnout with a manual hand lever.
- Inner curve: R1 = 360 mm / 14-3/16" / 30°. Outer curve: 30° with the parallel curve spacing of 77.5 mm / 3-1/16". Can be retrofitted with the 74492 electric turnout mechanism.





Extension Wire (3-conductor)

- For connections between the 74492 turnout mechanism and the 72752 control box.
- Length 1.80 m / 71".



Turnout Control Box



Electric Turnout Mechanism

This is a kit for converting C Track turnouts. It has a double solenoid mechanism with end shut-off contacts. It can be operated from a 72752 turnout control box with a feedback function or from a turnout installation Decoder1. This electric mechanism can be installed and connected on turnouts very easily without special tools. The mechanism sits hidden in the roadbed; belowbaseboard mounting is not required. It is encapsulated against dirt and is protected against overloads with the end shut-off contacts. The mechanism can be controlled from the 72752 turnout control box. The hand lever can be left on the turnout for manual control.







Curved Track Set

(turnout branch) and 2 no. 24206 curved track.



Track set consisting of 4 no. 24224 curved track









Helps you put any car on the track quickly



Fully Automatic Railroad Grade Crossing

- The railroad grade crossing is completely assembled and includes 2 contact tracks.
- You only have to plug in your track and you're ready to go.



Extension Wire (4-conductor)

- Cable connection for connections between turnout control boxes or signal control boxes.
- Length: 1.80 meters / 71".



4 Signal Control Box

For switching up to 4 signals from the Start



Color Light Block Signal

 Used as a home signal or as a block signal on a rail line. Height without base approximately 8 cm / 3-1/8".



Color Light Distant Signal

Distant signal for use before the 74391 home signal. Height without base approximately 6 cm / 2-3/8".

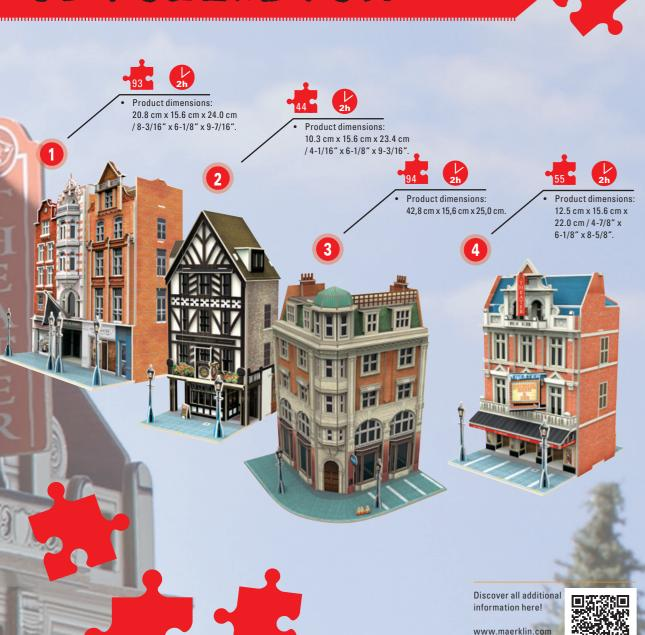


Color Light Track Block / Yard Signall
Block signal / yard signal for use in the switching and station area. Height without base approximately 1 cm / 3/8".

The 72751 control box is required to control the signals.



3D PUZZLE FUN







- 72784
 "Residential and Commercial
 Buildings" 3D Building Puzzle
- 72781
 "Restaurant" 3D Building Puzzle
- 72783 "Corner Building with a Bank" 3D Building Puzzle
- 72782 "Theater" 3D Building Puzzle



The buildings can be used individually or they can be put together to make a row of houses.





Want more model railroading?

märklin INSIDER CLUB

Then come on in the Märklin Insider Club!

For everyone, who wants to explore the fascinating world of model trains together.





Your Advantages:

- The Märklin Magazin 6 times a year
- The Insider Club News 6 times a year
- Exclusive Club models
- Free annual Club car
- Annual Chronicle
- Free Märklin full-line catalog
- Timely information



- Discounts on seminars
- Free shipping within Germany in the Online Shop.
- Club trips**
- Small welcoming gift
- Birthday coupon

In addition, Club members receive discounts on the entry price for many fair events.



The annual membership costs 79.95 Euros, 109.95 Swiss Francs, US \$ 109.00, (as of 2021), includes annual car, annual chronicle, annual subscription, Märklin Magazin, catalog, Club News, etc.

 Märklin Insider-Club

 Postfach 9 60

 73009 Göppingen

 Deutschland

 Telefon
 +49 (0) 7161/608-213

 Fax
 +49 (0) 7161/608-308

 E-Mail
 insider-Club@maerklin.com

www.maerklin.com

Become a Club member and benefit.

Gleich anmelden unter www.maerklin.de/clubs.







märklin

Digital models with full sound and an excellent value for the money



N DCC IV NEM IV NEM IV

36083 Class 280 Diesel Locomotive

Prototype: German Federal Railroad (DB) class 280 diesel locomotive with diesel hydraulic drive and universal joint drive shaft power transmission. The locomotive looks as it did at the beginning of the



DB Cargo



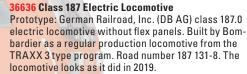
37244 Class Di5 Diesel Locomotive

Prototype: Norwegian State Railways (NSB) class Di5 diesel switch engine. Diesel hydraulic drive with a jackshaft. Road number Di5 870. The locomotive looks as it did around 1988.

Digital Starter Set!










steam passenger locomotive with a tender. Standard design locomotive with Wagner smoke deflectors. Locomotive road number 24 044. The locomotive looks as it did around 1957.





29060 "Era V Freight Train" Digital Starter Set. 230 Volts
Prototype: German Railroad, Inc. (DB AG) class 216 diesel locomotive in "Orient Red" paint scheme, type RImms low side car, and type Eaos 106 gondola.



1:1

1:1

LGB - The Garden Railway



70503 Construction Site Train Starter Set.s

This starter set contains a construction site train consisting of a tank locomotive, a low side car, and a dump car. The locomotive has a powerful motor and a lighted headlight. The stickers included with this set can be used to decorate the locomotive and both cars. The set also has a complete circle of track, a power supply for 230 volts, and a locomotive controller.

Train length 68 cm / 26-3/4".





LGB track sections are easy to lay, whether in a circle, with turnouts, or at the end of the track with a track bumper.
The accessory program has a lot to offer.



It works a lot!
Our sturdy low side car.



Set it up together and play, regardless of the weather.

1:1





Dump cars were used in large numbers in quarries and mines. They were used to carry sand, clay, coal, or ore. The LGB model reproduces a typical dump car. This model can be used for Eras II to V. Length over the buffers 17 cm / 6-11/16".



40043 Crane Car


I-VI

This is a model of a crane car as used mostly for construction work for railroad installations and for track. The crane boom and hook can be raised and lowered by means of hand cranks. The crane body can be rotated. Length over the buffers 25 cm/9-7/8".



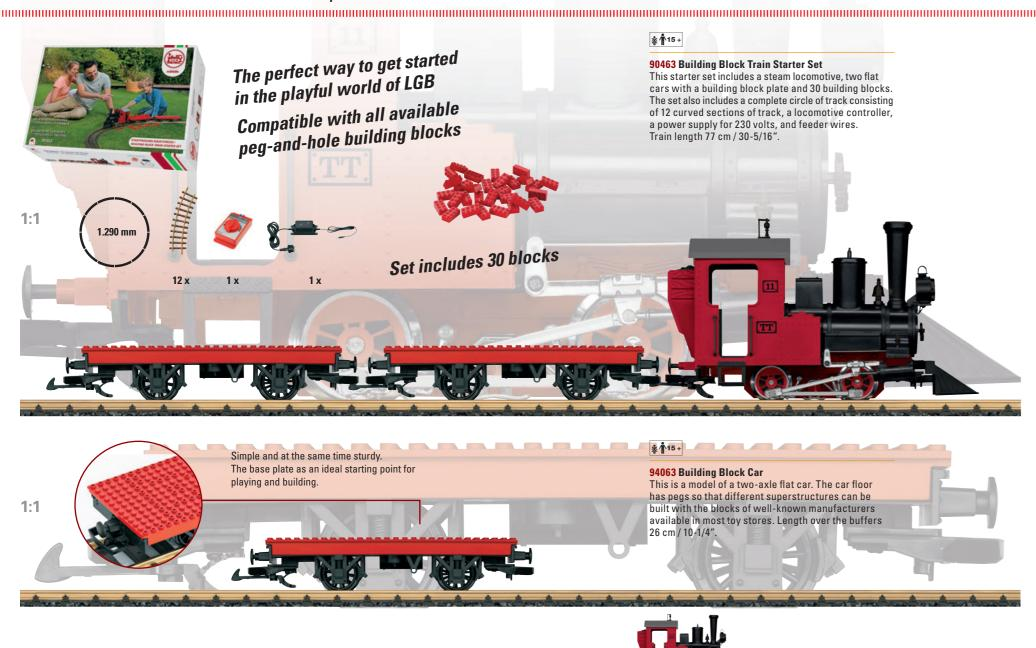
The crane boom and hook can

be raised and lowered



1:1

LGB - The Garden Railway









70403 Freight Train Starter Set

The starter set for all sorts of fun: The set includes a freight train with a "Stainz" steam locomotive, a ballast car, and a loaded low-side car. The steam locomotive is equipped with a powerful motor, electronic steam sound, and a smoke generator. The set also includes a full circle of track (1,290 mm / 51" diameter), as well as a power supply for 230 volts, and a controller. The load for the low side car is a sample and may vary. Train length 85 cm / 33-7/16".



90463

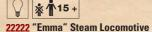
A TO IN CONTRACT OF THE PARTY O



Jim Button and Luke the engin driver

*** 1** 15 +

The most famous locomotive in the world! It lives on the Isle of Lummerland, its best friend is Jim Button, and its locomotive engineer is Lukas. That is Emma, probably the most famous locomotive in the world. Go with Emma, Jim Button, and Lukas on a trip full of adventure.



This is a model of the small steam locomotive in the paint and lettering for the well-known locomotive "Emma" from the film "Jim Button and Luke the engin driver". The locomotive has an authentic paint and lettering scheme. Both of the wheel sets are driven by a powerful motor. The two lamps on the front of the boiler are lighted. Length over the buffers 23 cm / 9-1/16".

Toy figures of Jim Button and Lukas are included.

• The famous Emma for the first time as the paint scheme for an LGB steam locomotive.





Toy figures of Jim Button and Lukas are included.

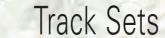


You will find a suitable track circle set as an add-on. L19904 - www.lgb.com



LGB Christmas Starter Sets





Merry **

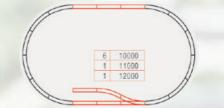
Christmas



You can enlarge your LGB starter set circle into an oval with a siding for switching operations and train storage. The sturdy storage box

- 1 12000 manual right-hand switch 6 10000 straight track sections 1 11000 curved track section





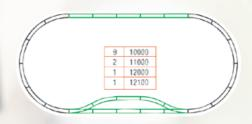
19902 Station Track Set

You can enlarge your LGB starter set circle into an oval with a passing track. Two trains 9 - 10000 straight track sections can pass, one train can park, cars can be switched or a locomotive can be moved from one end of the train to the other. The sturdy storage box includes:

- 1 12000 manual right-hand switch 1 12100 manual left-hand switch

- 2 11000 curved track sections.







Index to the Item Numbers

| 03070 | 53 | 29722 | 18 | 44826 | 3 |
|-------|----|-------|----|--------|----|
| 4038 | 32 | 29730 | 15 | 44827 | 3 |
| 4039 | 32 | 29952 | 4 | 44952 | 5 |
| 4107 | 32 | 30000 | 28 | 48620 | 24 |
| 4108 | 32 | 36218 | 31 | 71053 | 45 |
| 4410 | 36 | 36321 | 28 | 71054 | 47 |
| 4411 | 36 | 36501 | 30 | 72217 | 11 |
| 4413 | 35 | 36509 | 31 | 72452 | 21 |
| 4415 | 36 | 36656 | 2 | 72453 | 21 |
| 4423 | 35 | 36700 | 30 | 72751 | 47 |
| 4430 | 34 | 36712 | 23 | 72752 | 45 |
| 4431 | 34 | 36740 | 29 | 72781 | 48 |
| 4440 | 35 | 36741 | 29 | 72782 | 49 |
| 4459 | 34 | 36871 | 28 | 72783 | 49 |
| 4471 | 37 | 36872 | 25 | 72784 | 48 |
| 4473 | 35 | 40500 | 32 | 72786 | 11 |
| 4671 | 37 | 40501 | 32 | 74371 | 47 |
| 7224 | 46 | 40502 | 33 | 74380 | 47 |
| 20099 | 44 | 40503 | 33 | 74391 | 47 |
| 20130 | 44 | 44203 | 39 | 74492 | 45 |
| 20172 | 44 | 44215 | 39 | 74924 | 46 |
| 20188 | 44 | 44217 | 38 | 78652 | 12 |
| 20224 | 44 | 44218 | 38 | 78752 | 19 |
| 20230 | 44 | 44231 | 39 | | |
| 20299 | 44 | 44232 | 24 | 36083 | 54 |
| 20330 | 44 | 44404 | 34 | 37244 | 54 |
| 20360 | 44 | 44452 | 21 | 36244 | 55 |
| 20611 | 45 | 44600 | 37 | 29060 | 55 |
| 20612 | 45 | 44700 | 21 | 36636 | 55 |
| 20671 | 45 | 44734 | 16 | | |
| 20672 | 45 | 44736 | 16 | L70503 | 56 |
| 20977 | 44 | 44737 | 17 | L42430 | 57 |
| 20997 | 45 | 44738 | 14 | L40043 | 57 |
| 24900 | 42 | 44752 | 19 | L90463 | 58 |
| 24902 | 42 | 44815 | 10 | L94063 | 58 |
| 24903 | 42 | 44816 | 10 | L70403 | 59 |
| 24904 | 42 | 44817 | 11 | L22222 | 61 |
| 24905 | 42 | 44818 | 11 | L19904 | 61 |
| 29133 | 22 | 44819 | 9 | L70305 | 62 |
| 29199 | 6 | 44821 | 8 | L19901 | 63 |
| 29453 | 20 | 44822 | 9 | L19902 | 63 |
| 29652 | 13 | 44825 | 2 | | |
| | | | | | |

Service and Repair

Märklin Direct Service

The authorized Märklin dealer is your contact for repairs and conversions from analog to digital. We can do conversions in our repair department in Göppingen for dealers without their own service department as well as for consumers. After the model has been examined, you will receive a cost quotation including details of the work to be done and the cost for reliable shipping. If you would personally like to drop off and pick up models in Göppingen, please see our Service Point at the Märklineum.

"Frequently Asked Questions" - FAQs

You will find additional practical tips and a lot of information on our website in the service area at: http://www.maerklin.de/de/service/kundenservice/ haeufig-gestellte-fragen

Gebr. Märklin & Cie. GmbH

Reparaturservice Stuttgarter Straße 55-57 D-73033 Göppingen

 Telephone
 +49 (0) 71 61 / 608 - 222

 Fax
 +49 (0) 71 61 / 608 - 225

 E-mail
 service@maerklin.de

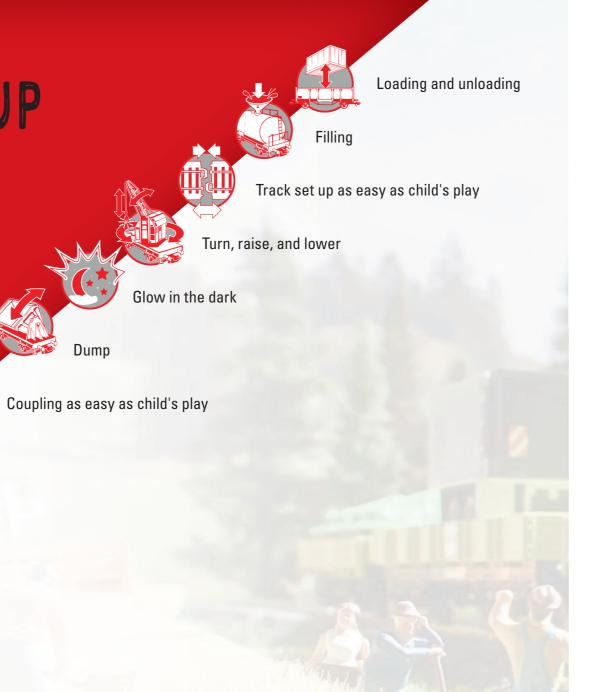
 Manufacturer's Warranty

Prices are current as of the print date for this catalog – we reserve the right to change prices between years – prices are in effect until the release of the next price list / next catalog.

MARKLIN START UP OFFERS YOU...

... this and much more! Additional play functions Warning sound Märklin Power Control Stick

power FEATURES







Märklin close couplers in standard pocket with pivot point. Märklin close couplers in standard pocket with guide mechanism. Built-in interior details.

Built-in sound effects circuit. Dual headlights at the front. Dual headlights that change over with the direction of travel.

> Triple headlights at the front. Triple headlights that change over with the direction of the travel.

One red marker light.

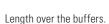
Triple headlights and two red marker lights that change over with the direction of travel.

Interior lighting can be installed (example: with 7330).





Scale of 1:100.





For adults only.

The explanation of the symbols for Märklin HO and LGB can be found on the Web at www.maerklin.de/www.lgb.de.

Age Information and Warnings.

WARNING! Not suitable for children under

operation. Danger of choking due to detachable small parts that may be swallowed. Please keep the packaging.

3 years. Sharp edges and points required for